







Members of the Year 3 staff team are as follows:

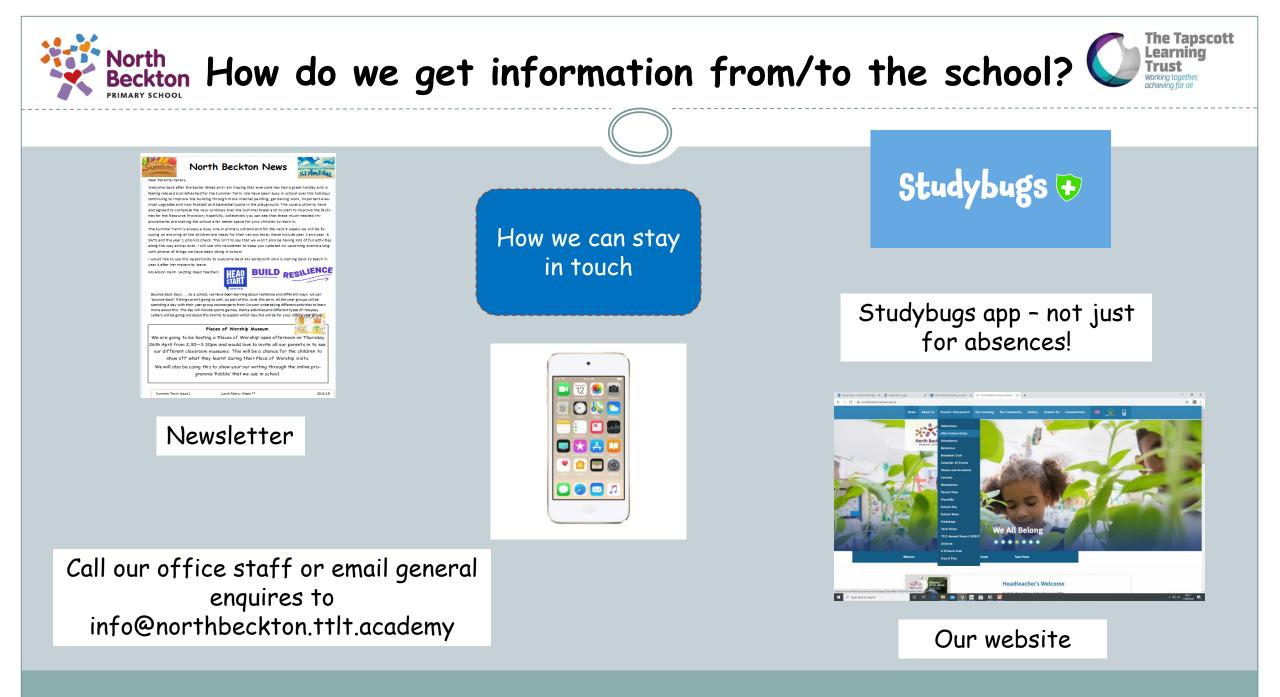
Year 3 Classes:

<u>3V</u> Class - Mrs Vosyliene (Class Teacher)

<u>3B</u> Class - Miss Kniec (Class Teacher)

Support staff: Mr Shadforth, Mrs Khanom, Miss Popa, Ms Hart,

Assistant Head Teacher: Miss Howe





Expectations - What to wear? What to bring?

School Uniform

- Correct school uniform must be worn at all times
- Black shoes/trainers
- 🛑 Water bottle

Available online: Follow the links in the Parent Info section of the school website

Or

You can purchase uniform items from the office at the following times: (Cash only)

> Monday 10.30-11.30 Thursday 10.30-11.30



Children should not bring any of the following:

- Own stationery (no pencil cases/pens/colours etc.
- Mobile phones (unless Year 5/6 and have permission to walk home alone)
- Personal belongings
- Jewellery
- Sweets/Drinks (other than water)

Name it or risk losing it!

A request please The pupils will be spending more time outdoors and as the season changes, it is important to bring a suitable coat and footwear every day to make sure they are ready for the Autumn weather.







Drop offs and pick ups: 'Soft' start/end window of time will continue through this half term.

- Drop off: 8:40 8:50
- Pick up: 3:20 3:25

Extended School Hours (Breakfast Club/6 o'clock Club). These are up and running.

If you have any queries about Breakfast Club/6 o'clock Club, please email Mrs Drake at: <u>breakfastclub@northbeckton.ttlt.academy</u> or

6oclockclub@northbeckton.ttlt.academy

All the places will need to be pre-booked on a weekly basis.



Expectations - Behaviour







Be Ready

Above and Beyond





Working in Partnership with Parents

We value the input of the parents into their children's education and we welcome working together to ensure that the pupils have the most amazing experience of school.

Please be reminded of our Parent/Visitor Code of Conduct which you may have seen up around school.



Parent and Visitor

Code of Conduct

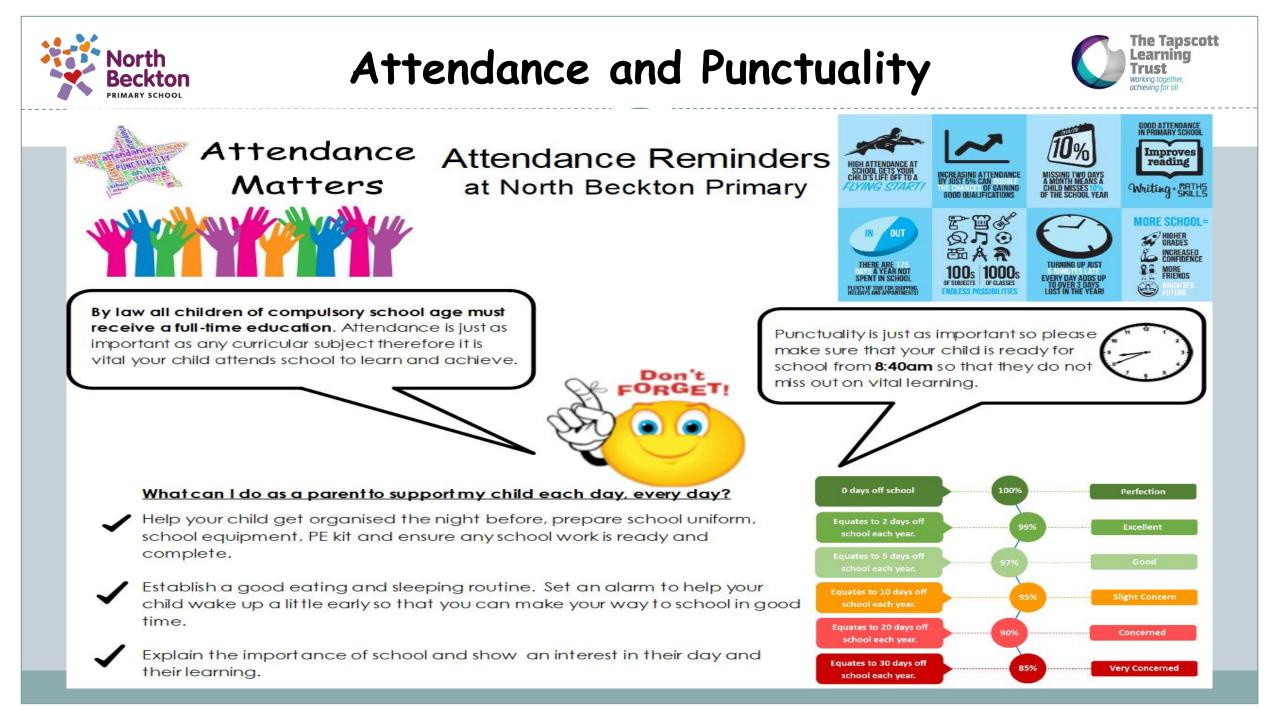
The Tapscott Learning Trust prioritises the health and happiness of our children, teams and community because we know this is crucial and also the best way to support learning. A key part of this is treating everyone with respect.

Our staff are here to help and they will endeavour to provide the highest quality of service possible. They will act courteously towards all parents, pupils and visitors they have contact with.

We have a parent and visitor code of conduct in place for all visitors to our schools with the aim of resolving matters together. The schools in the Tapscott Learning Trust will not tolerate the behaviour of any parent, visitor or pupil who may become abusive and threatening or actually assault a member of our staff.

The school and the Tapscott Learning Trust will take the appropriate action necessary to protect and ensure the safety of staff and will report any abusive or threatening behaviour to the relevant authorities.

If you have any particular concerns, then please do not hesitate to contact a member of our staff or refer to our Concerns & Complaints Policy which can be found on our website.





F-I

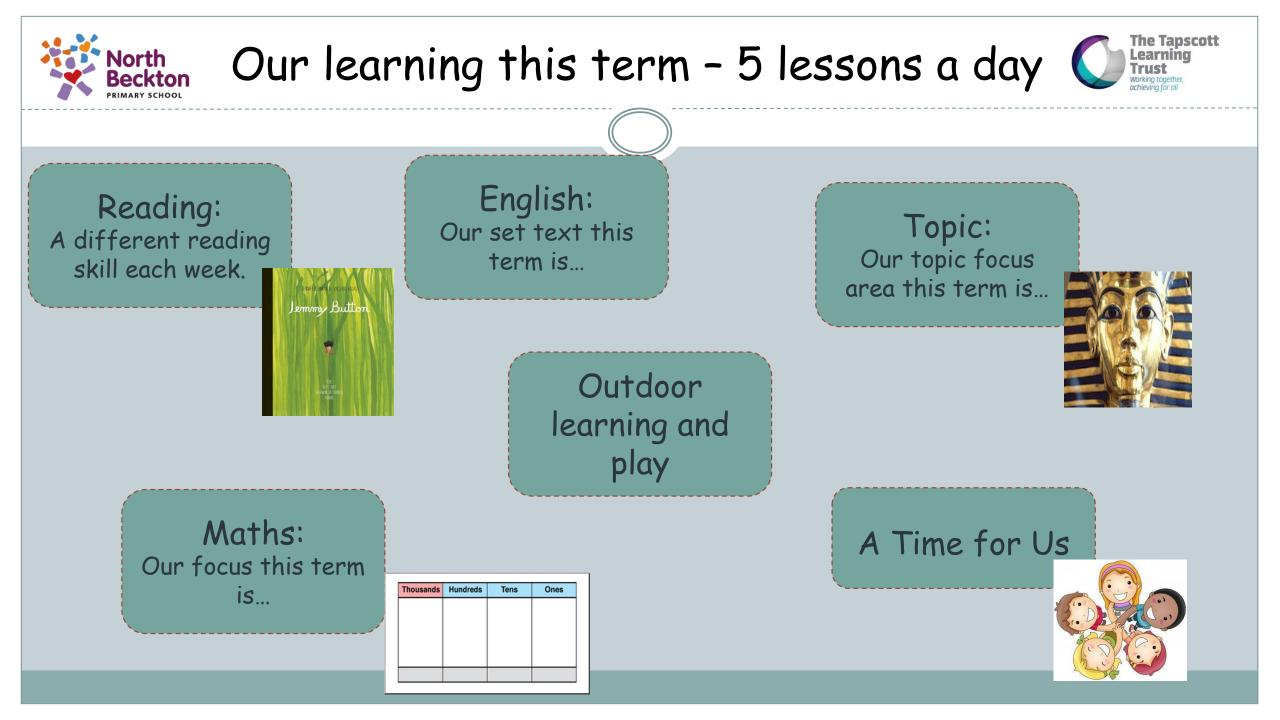
What does our new day look like?



<u>Year 3 – Timetable – 2023–24</u>



*											PERMARY SCHOOL	
	8:40 - 8:50	8:50 - 9.30	9:30 - 10:30	10:30 - 10:45	10:45 - 1	2:00	12:00 - 1:00	1:00-1:30	1:30 - 2:00	2:00-2:30	2:30-3:00	3:05 - 3.20
Mon		Reading Lesson 1	English (<u>including</u> Handwriting)		Math	s		Тор	pic	то	pic	Collective Worship/ Assembly Home time
Tues PPA am	R E A D	Reading Lesson 2	SPAG	P L A Y T	Math	s	LUZCH	(Te		PE ted by Paul Beld	:her)	Collective Worship/ Assembly Home time
Wed	I N G	Reading Lesson 3	English (<u>including</u> Handwriting)	I M E	Math	5		3V Music with Craig 3K MFL	3K Music with Craig 3V MFL	Τo	pic	Collective Worship/ Assembly Home time
Thurs		Reading Lesson 4	English (Including Handwriting)		Math	5		Тор	bic	Topic	3V Science Skill of the week 3KComputing Skills	Collective Worship/ Assembly Home time
Fri		Reading Lesson 5	English (Including Handwriting)		Assembly (Whole School)	Maths		Тор	pic	3K Science Skill of the week 3V Computing Skills	Time For Us	Time for Us Home time





P.E. (Physical Education)



With physical health a priority, more time is being given to staying healthy in school.

Our year group's PE lessons are timetabled for Tuesday.

Pupils should come into school that day in their PE kits to avoid bringing additional bags into school.









Reading regularly with your child (you reading to them + listening to them read)

Learning the times tables together (Daily ten)

Using spelling shed activities



Reading

At North Beckton, we know the importance of reading daily and the benefits this has to not only your child's education, but also their well-being. Children will have their reading records regularly monitored to check they are reading daily for 20 minutes.

If children are not reading, there is a a 3-step procedure at North Beckton.
1) Your child's teacher will ring you up to have a discussion about reading at home.
2) You will be invited in to a meeting to discuss reading at home.
3) Your child will be invited to a daily reading club during lunch

time.

Children can be exposed to 1.8 million words in each school year if they read for 20 minutes each day.

THE IMPORTANCE OF READING

IMPROVE YOUR COMMUNICATION SKILLS
EDUCATES YOU
KEEP YOUR BRAIN HEALTHY
REDUCES STRESS AND ANXIETY
MOTIVATE AND INSPIRES YOU
STIMULATES YOUR CREATIVITY
STRENGTHENS YOUR WRITING ABILITIES



What does the reading record look like?

Front Page

Reading in Year 3 and 4

Now your child is in Year 3 or 4 they might enjoy reading aloud to an adult or sibling or even themselves! Reading aloud is a great way for your child to practise their fluency and understanding of a text. As you are reading, use the questions below as a guide. Your child will be able to change their reading book each week when they visit the library with their class. Please try and read with your child every reading is important and valued! H

COMPREHENSION: Questions to ask your child whilst reading

*What happened in your story?

*What kind of text would you like to read next?

*What do you think this is saying?

*Why do you think the author used _____ in the text?

*Why did the character make that choice?

*Would you like me to read this page?

*I thought that ... What did you think?

*Is there anything you are not sure about?

*What an interesting choice of words. Why do you think the author chose this?

¥	dr reading book each week when they visit the day and complete their reading record. All	Date	Book title and pages read
	lappy reading!	07.09.23	War Horse p45 - 57
	FLUENCY:		
	How do I know I am reading fluently?		
	*I am reading accurately		
	*I am reading with expression		
	VOCAB CHECK:		
	How do I find the meaning of words I don't understand?		
	*Read around the word		
	*Break down the word – what does the prefix/ suffix mean?		Help sheet for when reading with your child.
	*Use a dictionary/ online dictionary to find the meaning of the word		
	*Ask an adult at home		

Write the date that the book has been read. Also, write the book title, the pages read and a signature.

Date	Book title and pages read	Signature
07.09.23	War Horse p45 - 57	A. Parent



Reading

Year 3 and 4 Statutory Spellings

accident	caught	eighth	heard	minute	possible	strange
accidentally	centre	enough	heart	natural	potatoes	strength
actual	century	exercise	height	naughty	pressure	suppose
actually	certain	experience	history	notice	probably	surprise
address	circle	experiment	imagine	occasion	promise	therefore
answer	complete	extreme	increase	occasionally	purpose	though
appear	consider	famous	important	often	quarter	although
arrive	continue	favourite	interest	opposite	question	thought
believe	decide	February	island	ordinary	recent	through
bicycle	describe	forward	knowledge	particular	regular	various
breath	different	forwards	learn	peculiar	reign	weight
breathe	difficult	fruit	length	perhaps	remember	woman
build	disappear	grammar	library	popular	sentence	women
busy	early	group	material	position	separate	
business	earth	guard	medicine	possess	special	
calendar	eight	guide	mention	possession	straight	

There is a spelling list for your child's year group at the back of their reading record.







This year children will be using online resources such as Google Classroom much more, learning how to stay safe online if built into our Time For Us and Topic curriculum.

Online Safety

Follow the SMART rules to stay safe online



Stay safe online by not sharing personal information



Do not meet anyone who you have only made friends with online





Do not accept messages or friend requests from strangers





Not everything online is reliable. Some people online are strangers and may try and trick us





Tell an adult you trust if anything happens online that you dont like



Dear Parents and Carers

Permission Forms

Harrier	Way,		ndon,		
Headt	ncher:	M	Alison	He	elm

Deputy Headteacher: Mrs Bal Kettory & Mrs Michelle Olorunfe-Oj

Re: Permission slip for Educational Visits (Year Nursery - Year & Pupils)

You are asked to sign this permission slip at the beginning of each year, to allow your child to attend a range of educational visits throughout the year. You only need to sign this one slip; it covers any of the following:

- Local educational visits around Newham (E.g. Local parks, ASDA, Beckton Globe, Zapspace in Stratford)
 Educational visits in the wider London area (E.g. The Science Museum, Tower of
- Educational visits in the wider London area (E.g. The Science Museum, Tower of London)
 Educational visits further out on a coach (E.g. The Analo Saxon Village, Southend)
- Educational visits further out on a coach (<u>L.g. Ing</u> Anglo Saxon Village,
 Educational visits to any sports events and competitions
 Educational visits to any places of worship

You will still receive a letter before each educational visit informing you of details such as times, possible costs of the trip and whether a packed lunch is needed. You will also be informed if your child needs to be in school before the usual time of 8:55 or if pupils will be returning after 3:20.

Please can you complete the permission slip below and return to the school office or your child's teacher.

Permission slip for Educational Visits (Year Nursery -

not need to sign separate slips for each trip. Adult's full name

Relationship to the child

Signed _____ Date _____ Tel: 020 7473 3344; Fax: 020 7545 1875 mail: info@contbeckton newbam.sch.uk; Wideite www.contb

		ollected by an adult. If this adult is n he adult that will be collecting your
Re: Permission to be coll	lected by an adult of	her than yourself (Year Nurser
Year 6 Pupils)		
I (adult's full name)		
(relationship to the child)		give permission for (child's
name)	in class	to be collected by

1) Name and contact number/s of adult collecting your child

rmission Photograph Consent (Year Nursery - Year 6 Pupil

Occasionally, we may take photographs of the children at our school. We use these images for school publicity i.e. school website, newsletters, newspapers, magazines and companies that work with set. Please complete the slip below to give permission for us to take photographs or recordings of your child for these purposes.

Permission Photograph Consent (Year Nursery - Year 6 Pupils)

I consent to my child's photograph being used as described above

I do not wish my child to have their photograph taken 🗌

Child's name

Adult's full name ____

(14+Child's name)

Signed

Relationship to the child_____

Re: Permission to be collected by a child of 14 year+ (Year 1 - Year 6 Pupi

Children in all other year groups are expected to be collected by an adult. However if you complete the slip below, providing us with the details and parental permission, a child of 14 years+ may collect pupils.

Re: Permission to be collected by a child of 14 year+ (Year 1 - Year 6 Pupils)

I (adult's full name)

(relationship to the child)______give permission for (child's

(14+Child's contact no.)

name)_____to be collected by

Date_____ Permission to walk home unaccompanied by an adult (Year 5&6 P

Children in Upper KS2 (years 5-6) are permitted to walk home unaccompanied by an adult on the condition that parents/carers complete the slip below. Please sign the slip below and tick to indicate your preferences.

Permission to walk home unaccompanied by an adult (Year 58

I (adult's full name) (relations	hip to the child)	
give permission for (child's name)	in Class	to:

Walk home unaccompanied by an adult at 3:20

Walk home walk home unaccompanied by an adult after clubs at 4:20

Signed _____ E

Please also note that as a school we are in the process of going 'cashless'. This means that we will no longer be accepting cash payments for education visits, workshops and events. All items will need to be paid for by using a secure online payment system called School Money (website www.eduspot.co.uk)

Some of you will already have set up your School Money account, as activation letters were issued to all parents several months ago.

If you are struggling to use the School Money system, please give us a call so we can talk you through the system.

If you have any questions or queries about the above permission slips please feel free to speak to your child's class teacher.

Kind regards,

Ms Helm

Permission Forms are still available in a letter format + now as a Google Form to make it easier for you to complete

And finally a big Thank You!

- For starting the year really positively and adapting to the new systems we have put in place - your cooperation has been appreciated.
- With your continued support, we hope that Year 3 will be a memorable and successful year for all pupils.





Any Questions?





